IYSS Community Network Profile

Select Network Area ➔ Newquay

Notes: Rank: 1 = poorest outcomes, 19 best outcomes

13 - 19 Population: 2111

* ONS 2009 MYE Pop Estimates

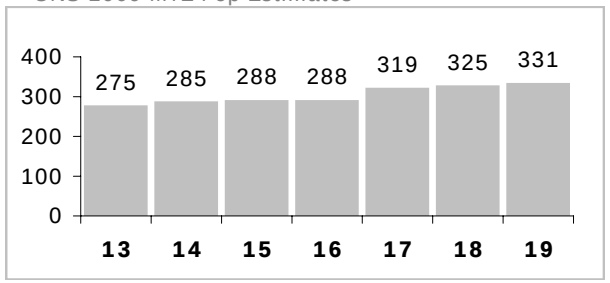

Children aged 0 - 15 in Poverty:

* August 2008 HMRC Data

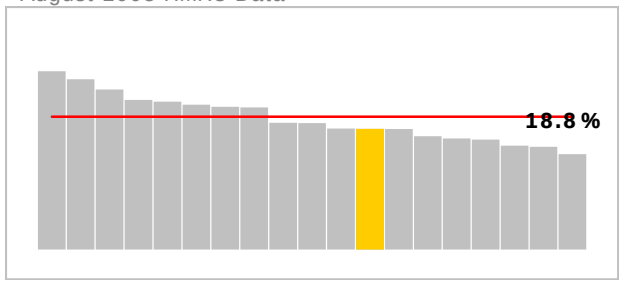

Number	%
750	16.9 %

12 / 19 areas

Relationship to County Average: **Average**

Highest: Penzance (25.1 %)
Lowest: St Agnes, Perranporth (13.3 %)

Toxic Trio: Domestic Abuse; Parental Substance Misuse; Parental Mental Health

	Number	Rate / %	County Average	Highest	Lowest
Domestic Abuse Incidents (2010/11) * Child Resident. Rate per 1000 population Under 18	142	28.4	26.0	Camborne & Redruth (38.8)	Wadebridge & Padstow (14.3)
Parental Substance Misuse (April 2010) * Families child under 2 , 1 or more parents	18	2.81 %	2.9 %	Camelford (4.4%) CAUTION	Saltash & Torpoint (1.4%)
Parental Mental Health (April 2010) * Families child under 2, 1 or more parents	72	11.3 %	22.6 %	Callington (30.9%)	Newquay (11.3%)

Vulnerable Groups

% Young People Aged 16 - 18 NEET

* As at December 2010

Number	%
55	6.5%

4 / 19 areas

% Not Known	1.2 %

County Av:	1.3 %

Relationship to County Average: **Above**

Highest: Bodmin (10.2 %)
Lowest: Helston & Lizard (3.3 %)

% Seconday Pupils with SEN Jan 2011

* % With & Without Statements, based on school location NOT pupil residency

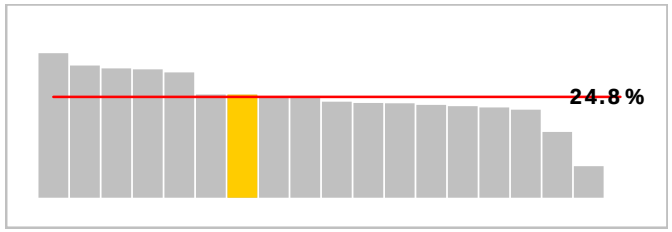

Number	%
656	25.0%

7 / 19 areas

Relationship to County Average: **Average**

Highest: Camelford (35.4 %)
Lowest: St Agnes & Perranporth (0 %)

Teenage Conception Rate (Females aged 15 - 17)

* Local data 2010 - may differ from NI 112 official measure

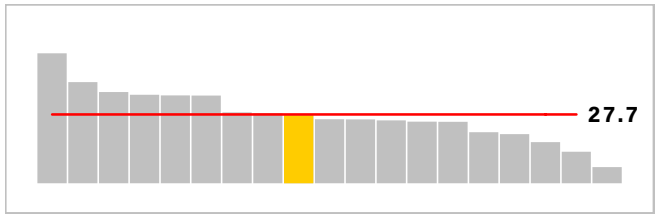

Number	Rate
12	26.9

9 / 19 areas

Relationship to County Average:

Average

Highest: **Bodmin (52.3 per 1000 females)**
Lowest: **Callington (5.6 per 1000 females)**

% Year 6 Children Obese & Overweight

** 2009/10 NCMP*

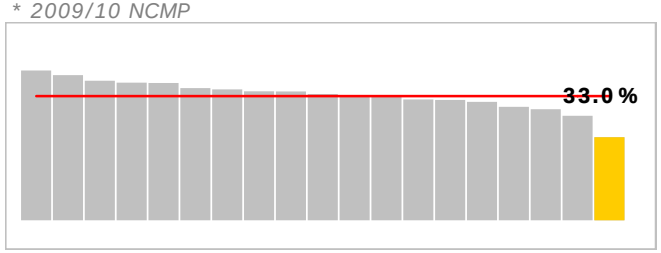

Number	%
43	21.6%

19 / 19 areas

Relationship to County Average:

Below

Highest: **Wadebridge & Padstow (39.5%)** CAUTION!
Lowest: **Newquay (21.6%)**

Youth Offending Rate 2010/11

* Information is based on where a young offender is resident at the time of their offence. Numbers used represent individual offenders rather than number of offences committed.

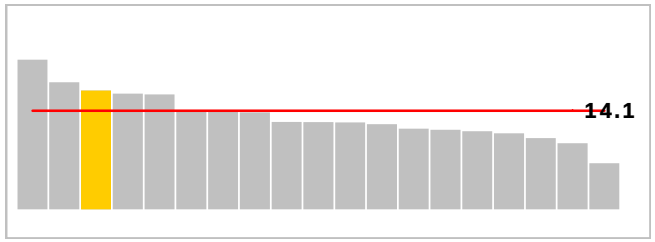

Number	Rate
39	16.8

3 / 19 areas

Relationship to County Average:

Above Average

Highest: **Hayle & St Ives (21.3)**
Lowest: **Camelford (6.3)**

Number C&YP with a Mental Health Disorder

* *Prevalence estimate* :no. aged 5 - 16 with clinically diagnosed MH disorder. Based on % of p

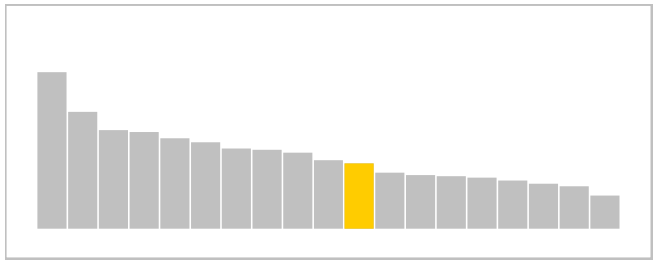

Number
328

11 / 19 areas

Highest: **Camborne & Redruth (805)**
Lowest: **Camelford (160)**

Rate YP in Treatment (Substance Misuse) 09/10

* Rate per 1000 population aged 10 to 17 years.

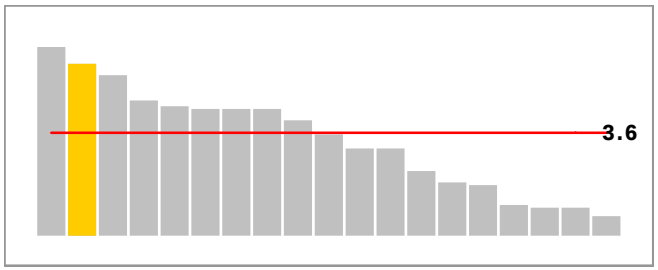

Relationship to County Av:

High

Number
14

2 / 19 areas

CAUTION! LOW NUMBERS

Highest: **St Agnes & Perranporth (6.6)**
Lowest: **Bude (0)**